## How to find vehicles using search:

cognosos

1	

2

3

Select the Search icon on the bottom. Use the search bar at the top of the screen and search with alphanumeric characters. Search more generally for a list of vehicles (e.g., make/model) or enter a unique identifier to return a single vehicle (e.g., VIN, tag ID, asset ID).

Choose a vehicle from the resulting list (if search applies to >1 vehicle) to display on the map. If a unique identifier was used to search, only one vehicle will show.

The map screen shows the single car icon. View the information in satellite mode (as shown) or map mode. Use the icon in the upper left corner to change the display mode.

Need Assistance? Check out Mobile section of the Logistics Knowledge Base or contact us at <a href="mailto:support@cognosos.com">support@cognosos.com</a>.





Vehicle Search		
Use Filters		
Q syn119	•	
SYN1190		
5951191		
59%1192		
SYN1193		
SYN1194		
59961195		
SYN1196		
SYN(1197		
\$1911198		
<b>≜</b> ۹	× 8	
Home Search	Trackers OnSpo	



Vehicle Search



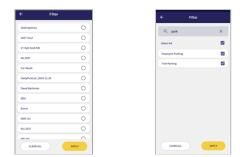
## How to find vehicles using filters:

2

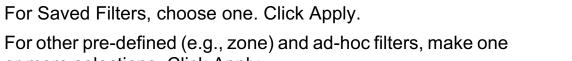
3

Select Search icon on the bottom. Choose to filter by zone, status, or parking deck (if applicable); as well as saved filters and ad-hoc filters.





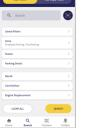




For other pre-defined (e.g., zone) and ad-hoc filters, make one or more selections. Click Apply.

Vehicle Search displays the filter selections. Apply Search to display the vehicles in the filter attributes on the map.

**Need Assistance?** Check out Mobile section of the Logistics Knowledge Base or contact us at support@cognosos.com.



## **Vehicle Filter**